UNITED STATES SECURITIES AND EXCHANGE COMMISSION

Washington, D.C. 20549

FORM 8-K

CURRENT REPORT
Pursuant To Section 13 or 15(d)
of the Securities Exchange Act of 1934

Date of Report (Date of earliest event reported): March 9, 2017 (March 9, 2017)

ACI WORLDWIDE, INC.

(Exact name of registrant as specified in its charter)

Delaware (State or other jurisdiction of incorporation) 0-25346 (Commission File Number) 47-0772104 (IRS Employer Identification No.)

3520 Kraft Rd, Suite 300 Naples, FL 34105 (Address of principal executive offices) (Zip Code)

Registrant's Telephone Number, Including Area Code: (239) 403-4600

(Former Name or Former Address, if Changed Since Last Report)

Check the appropriate box below if the Form 8-K filing is intended to simultaneously satisfy the filing obligation of the registrant under any of the following provisions:

| Written communications pursuant to Rule 425 under the Securities Act (17 CFR 230.425)
| Soliciting material pursuant to Rule 14a-12 under the Exchange Act (17 CFR 240.14a-12)
| Pre-commencement communications pursuant to Rule 14d-2(b) under the Exchange Act (17 CFR 240.14d-2(b))

Pre-commencement communications pursuant to Rule 13e-4(c) under the Exchange Act (17 CFR 240.13e-4(c))

Item 7.01. Regulation FD Disclosure

On March 9, 2017, ACI Worldwide, Inc. posted investor relations materials on its website (www.aciworldwide.com) to be used in connection with investor conferences. A copy of the presentation materials is attached hereto as Exhibit 99.1 and is incorporated by reference into this Item 7.01. The foregoing information (including the exhibits hereto) is being furnished under "ftem 7.01- Regulation FD Disclosure." Such information (including the exhibits hereto) shall not be deemed "filed" for purposes of Section 18 of the Securities Exchange Act of 1934, as amended, nor shall it be deemed incorporated by reference in any filing under the Securities Act of 1933, as amended, except as shall be expressly set forth by specific reference in such filing.

The filing of this report and the furnishing of this information pursuant to Item 7.01 do not mean that such information is material or that disclosure of such information is required.

Item 9.01. Financial Statements and Exhibits.

99.1 Investor Presentation Materials dated March 9, 2017

SIGNATURES

Pursuant to the requirements of the Securities Exchange Act of 1934, the registrant has duly caused this report to be signed on its behalf by the undersigned hereunto duly authorized.

ACI WORLDWIDE, INC.

/s/ Scott W. Behrens
Scott W. Behrens, Senior Executive Vice President, Chief Financial Officer, and Chief Accounting Officer

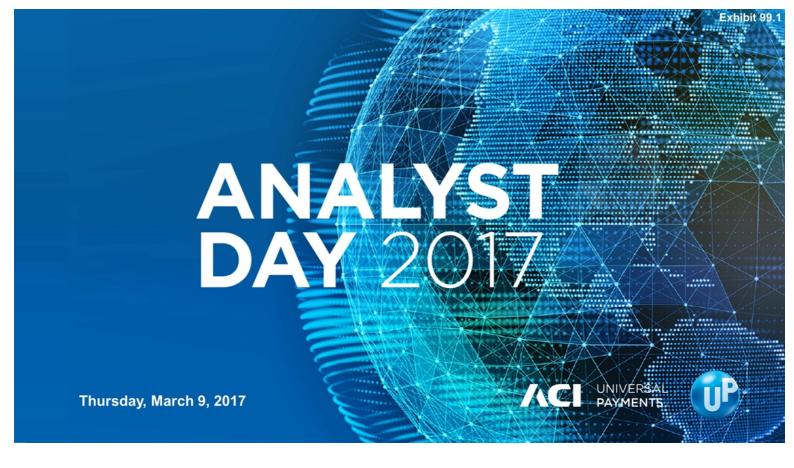
Date: March 9, 2017

EXHIBIT INDEX

Exhibit No. 99.1

Description

Investor Presentation Materials dated March 9, 2017



Private Securities Litigation Reform Act of 1995 Safe Harbor For Forward-Looking Statements

This presentation contains forward-looking statements based on current expectations that involve a number of risks and uncertainties. The forward-looking statements are made pursuant to safe harbor provisions of the Private Securities Litigation Reform Act of 1995. A discussion of these forward-looking statements and risk factors that may affect them is set forth at the end of this presentation. The Company assumes no obligation to update any forward-looking statement in this presentation, except as required by law.

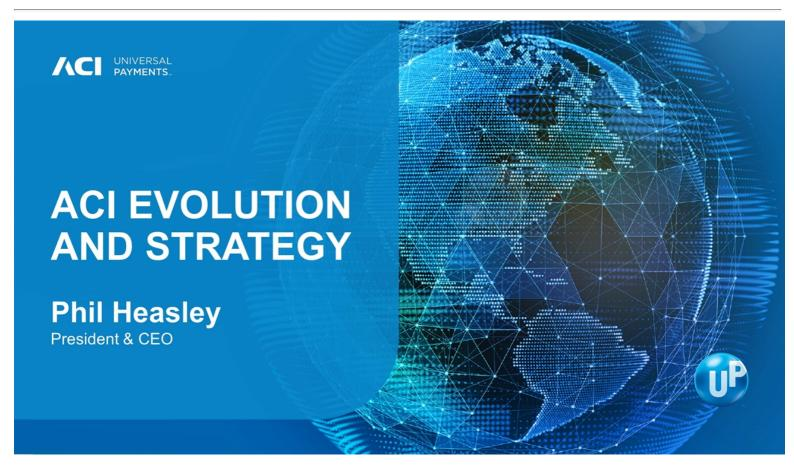


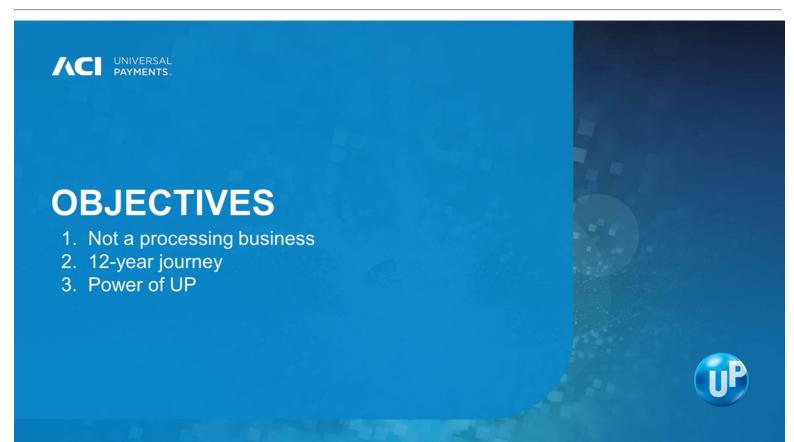


AGENDA

- ACI Evolution and Strategy
- Financial Highlights
- UP Solutions: Success in On Premise and Growth in the Cloud
- BREAK
- ACI On Demand
- Immediate Payments: A Global Roundtable Discussion
- Q&A
- Lunch and Networking









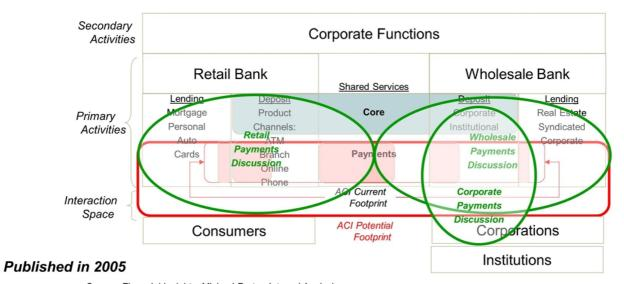
OUR VISION

ACI is a highly focused and unified payments software enterprise that enables any-to-any payment transactions to occur regardless of time, location or type, supporting multi-party payments with the notion that the purchaser directs the payments to his/her provider of choice to satisfy the transaction in an efficient and secure environment.



ACI Presence on FI Value Chain



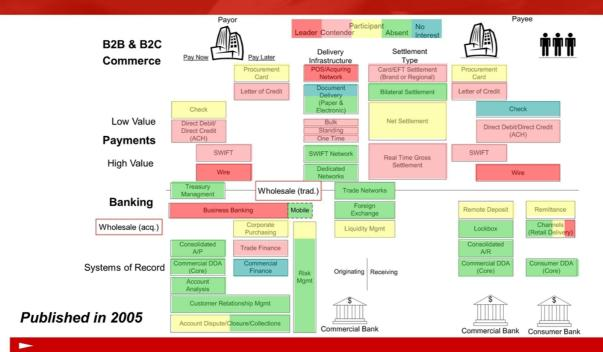


Source: Financial Insights, Michael Porter, Internal Analysis



Wholesale Payments Heat Map

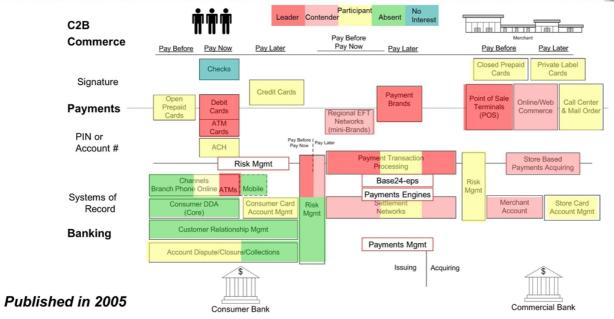






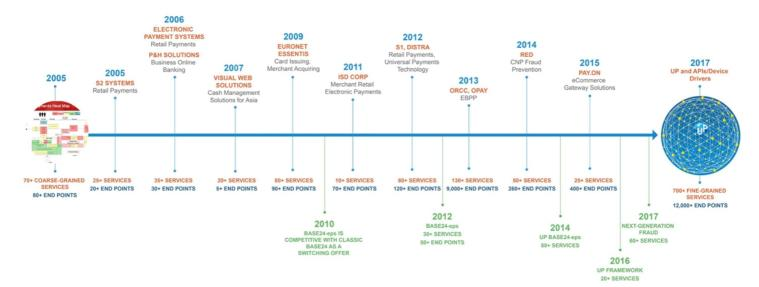
Retail Payments Heat Map









The Journey



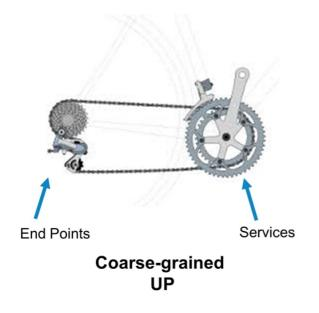





















PAY.ON: Expanding our Connectivity



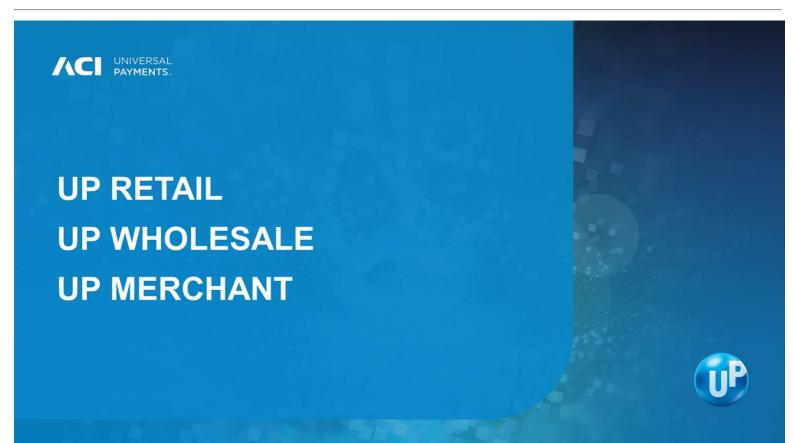


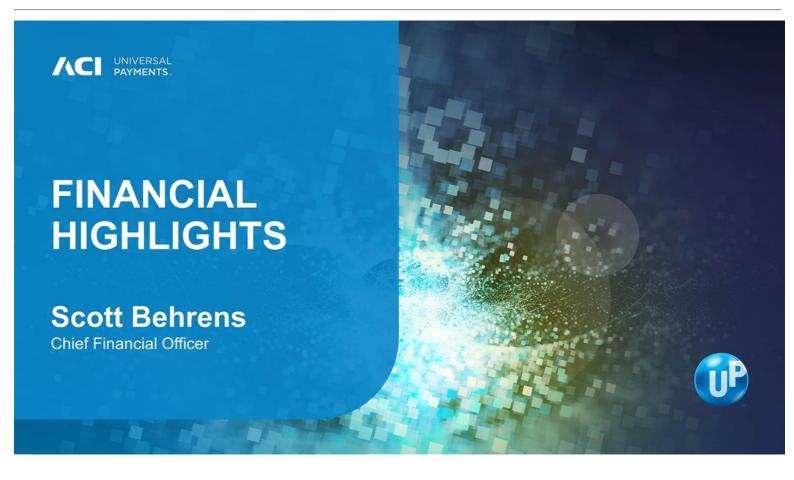




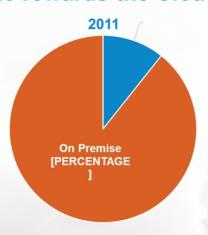


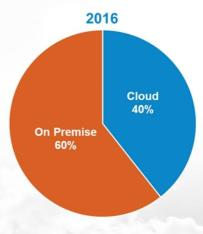






ACI Shift Towards the Cloud



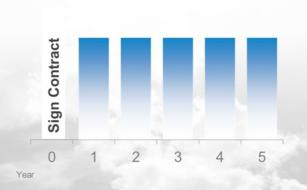


- Faster growth in ACI's cloud business
- Merchant retailer and particular focus on eCommerce
- Traditional On Premise customers converting to Cloud
- Cash management



ACI Revenue Model Shifts with Cloud Adoption





Cloud

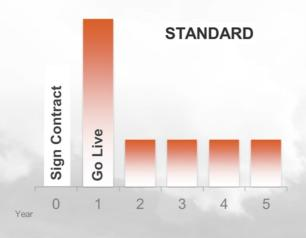
Steady recurring revenues

Revenue starts when customer is live



ACI Revenue Model Shifts with Subscription Adoption









Deployment Model Characteristics



- · Longer implementations
- · Greater degree of customization
- Greater stickiness



Cloud

- Faster implementations
- · Lower degree of customization
- · More predictable revenue stream



Revenue Drivers



On Premise

- Execute on UP strategy
- New logos
- Cross-selling to existing customers
- Price increases
- · Secular transaction growth



Cloud

- Harvest backlog
- · Improve customer onboarding time
- New logos and incremental volume from existing customers
- · Disciplined transaction-based pricing



Profitability Drivers



On Premise

- Layer on new license and maintenance revenue on top of relatively fixed cost basis
- Increase implementation services productivity
- · Improve maintenance margins
- · Maintain low attrition

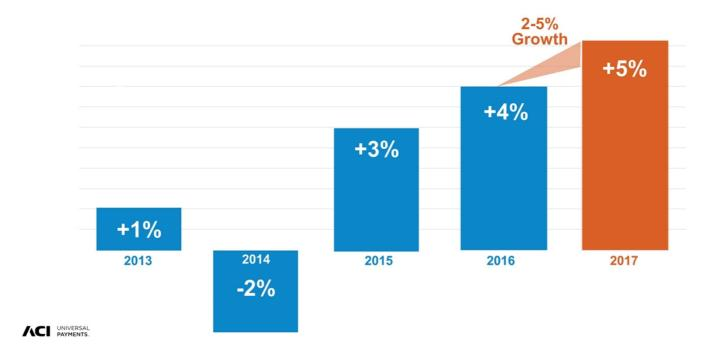


Cloud

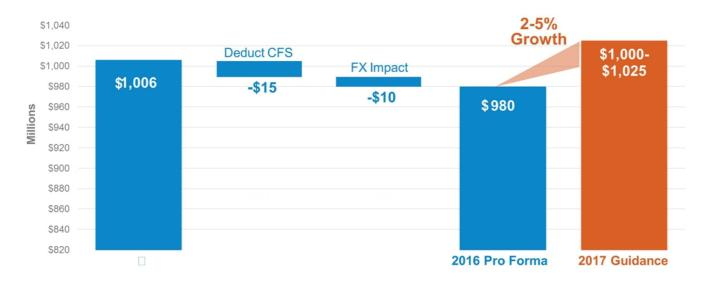
- · Scale will deliver high incremental margins
- Lower cost to operate SaaS and Platform businesses
- · Become low-cost producer
- Manage customer success



Organic Growth Increasing



2017 Guidance



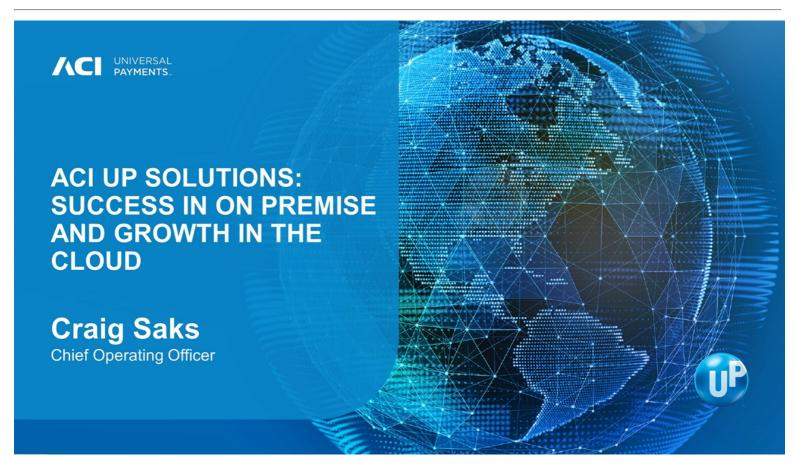


Financial Summary – Five-year Targets

- Organic revenue growth Mid-to-upper single digits
- Adjusted EBITDA margin 100 bps expansion per year
- Operating free cash flow Track adjusted EBITDA growth
- New bookings growth
 High single digits





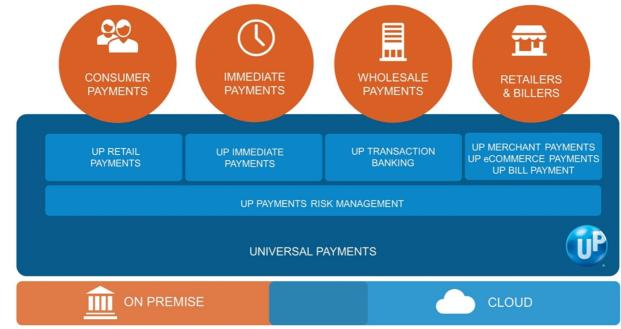


Taking ACI's Vision to Market

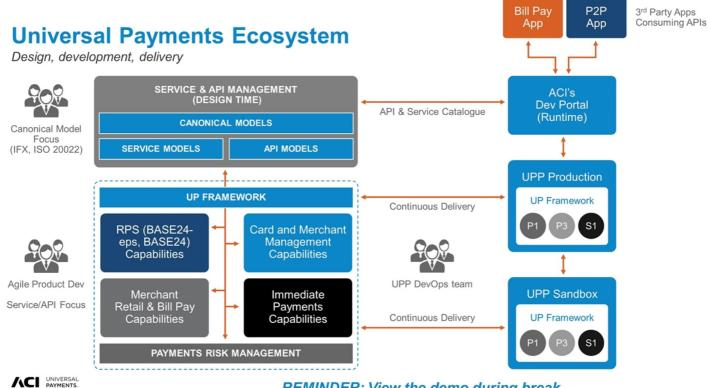




ACI Solutions Support Full Range of Deployment Options

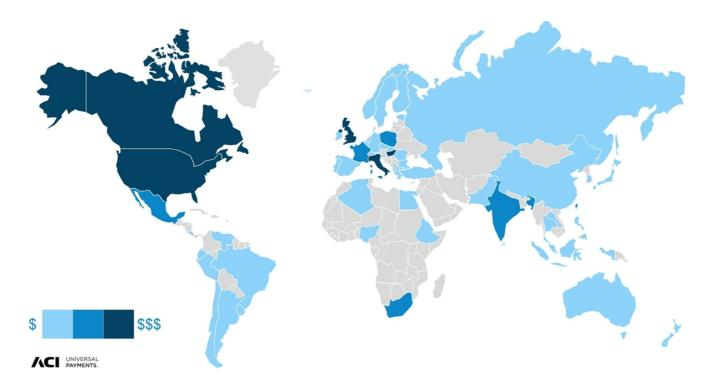






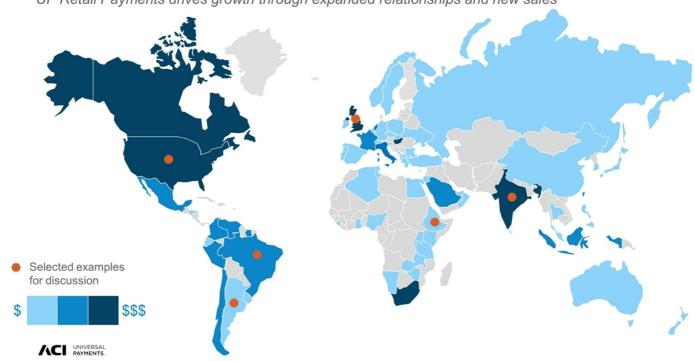
REMINDER: View the demo during break

Retail Payments: 2012

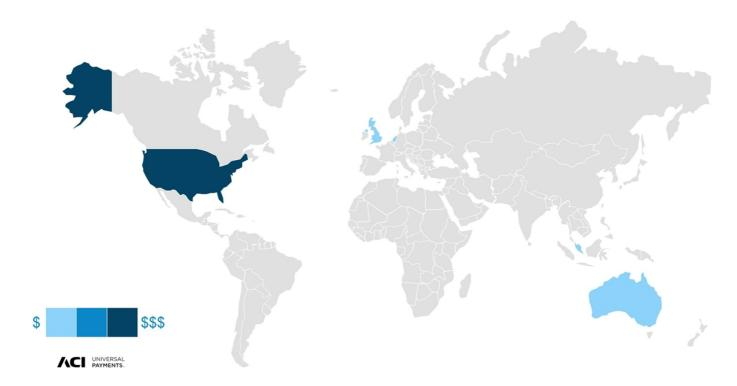


Retail Payments: 2016

UP Retail Payments drives growth through expanded relationships and new sales

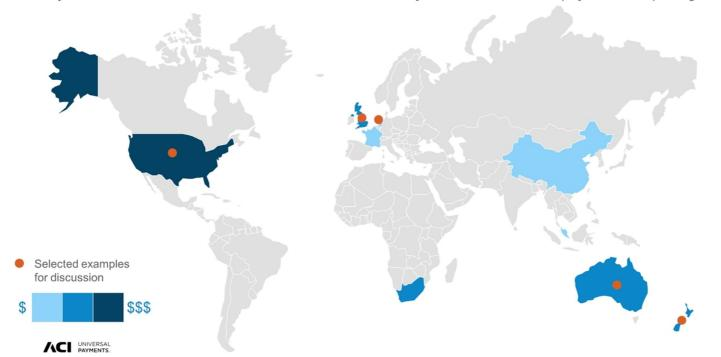


MTS & Immediate Payments: 2012

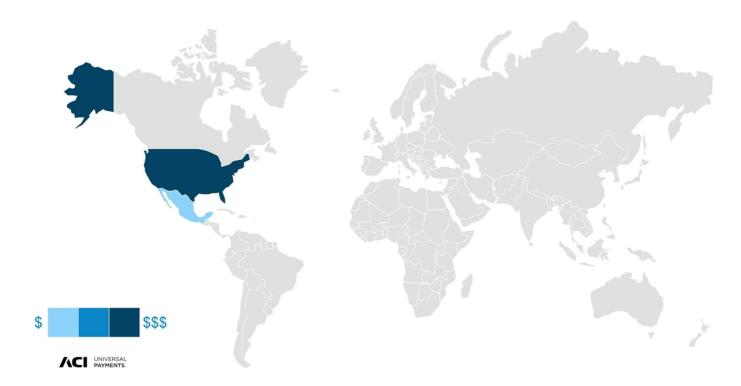


MTS & Immediate Payments: 2016

Loyal MTS customers and transformation of Immediate Payments drive real-time payments adoption globally

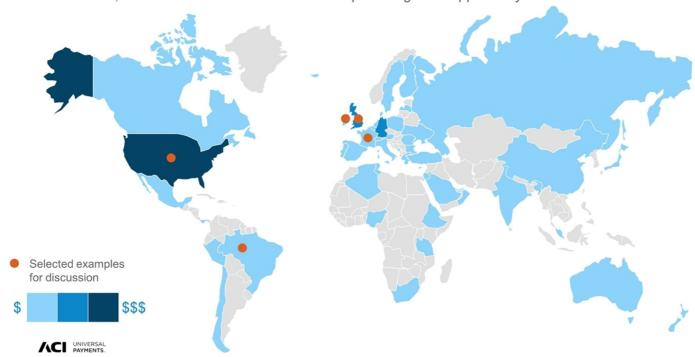


Merchant Retail & Billers - 2012

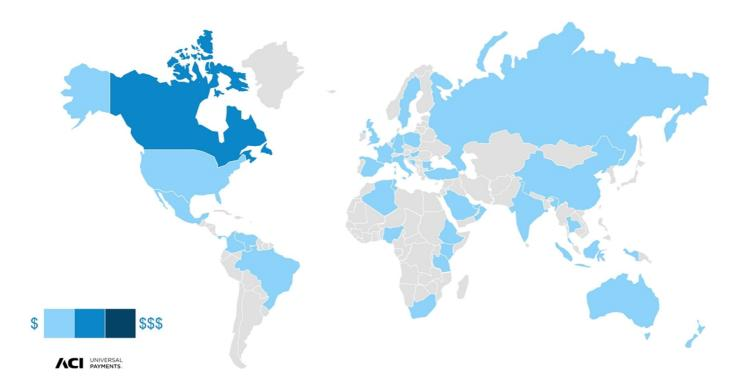


Merchant Retail & Billers - 2016

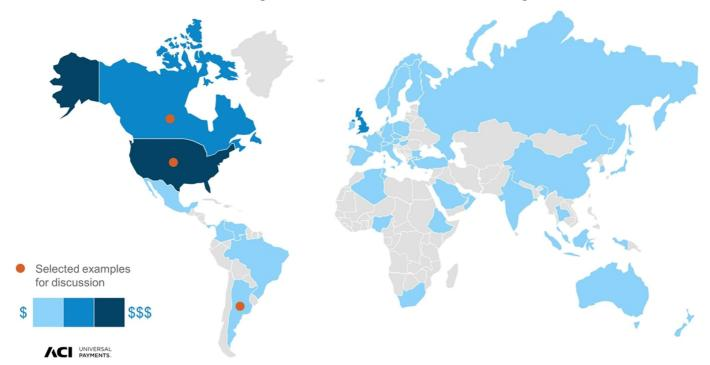
eCommerce, omni-channel and shift to the cloud provide growth opportunity



Fraud - 2012



Fraud - 2016
eCommerce, real time and convergence of issuer and merchant data drive growth





Ongoing Opportunity

ACI is well positioned for ongoing success

- Industry leadership participate on 70+ industry and standards bodies
- · Ongoing shift to payments in the cloud
- · European data center investments
- Industry operating cost reduction based on consolidation and re-platforming play to ACI's strengths
- Major trends such as immediate payments, eCommerce, cross border and multi-national operations, and open access are all addressed by ACI's portfolio
- · Strong global sales coverage
- UP makes real-time, any-to-any real in a real-time world needing more payments capabilities and more connectivity than ever before, ACI has an upper hand





Executing Our Vision and Driving Results

- Customer Focus
- Acceleration
- New Business
- Product Excellence



















ACI On Demand















KOHĽS

4,600+

AOD Customers







John Lewis







Key Drivers of Payments to the ACI Cloud



Security and Compliance



Speed to Market



Focus and Flexibility







Market Opportunity for Cloud-Based Transactions









Sources: Celent, CEB TowerGroup, Ovum



Merchant Retailer Opportunity

UP Merchant Payments









Biller Opportunity

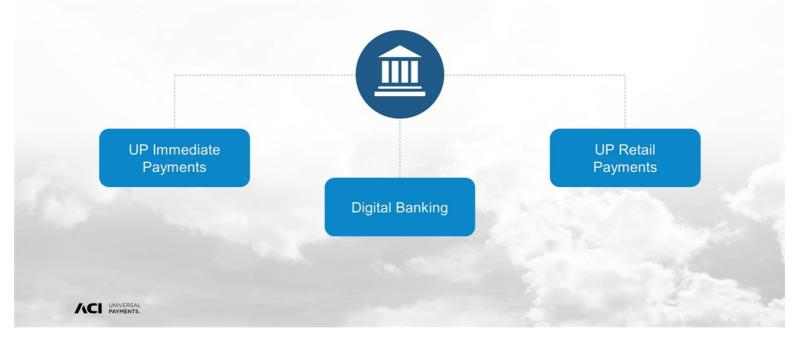








Financial Institution Opportunity



Industry recognized

Award-winning payments and fraud management capabilities















2016 Cash Management Vendor Evaluation Universal Online Banker Best Payments Flexibility, Open Architecture And Large Customer Base



Best-in-class

Fraud Tool and

Ranked #2

of the Top 25 cross-border payment and providers





Customers Recognize Benefits of the ACI Cloud



88% of surveyed customers saw benefits within the first six months or less after deploying their ACI cloud solution.





ACI On Demand Investment Drives Growth





ACI On Demand: Poised for Success



ACI On Demand Business Leaders



Markus Rinderer







Cross-border, Currency and Mobile in One Solution Challenge: Legacy systems constrained geo and channel growth





Cross-border processing in 85+ currencies



Expanded mobile offering via mobile SDKs



PCI-compliant payment forms

Case Study: Leading Global Gaming Company

Growing revenue and saving costs





Acquirer independence



Increased conversion rates



Cost savings

CONFIDENTIAL





Delivering Real-World Results

Debit card/DDA fraud management and merchant monitoring





90% debit/DDA fraud reduction in 3 years



Sophisticated use of real-time rules + advanced analytics

CONFIDENTIAL

61

Case Study: Domino's Enabling Omni-Channel

Initiative: Securing payments in physical and digital channels offering consumer choice





Support for anytime, anywhere ordering



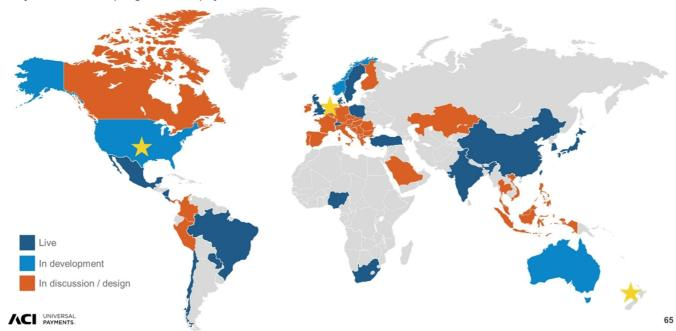
Tokenized data across channels



Scalable model for peak volumes



The Opportunity: Immediate Payments Around the Globe Major markets adopting real-time payments



Immediate Payments: A Global Roundtable Discussion

PANELISTS

Adam Jordan

Product Owner, Domestic Payments, Westpac

Rob Louwerse


Project Manager, Instant Payments, Rabobank

Deborah Matthews Phillips

Managing Director, Payment Strategy, Jack Henry & Associates



66



Forward-Looking Statements

This presentation contains forward-looking statements based on current expectations that involve a number of risks and uncertainties. Generally, forward-looking statements do not relate strictly to historical or current facts and may include words or phrases such as "believes," "will," "expects," "anticipates," "intends," and words and phrases of similar impact. The forward-looking statements are made pursuant to safe harbor provisions of the Private Securities Litigation Reform Act of 1995.

Forward-looking statements in this presentation include, but are not limited to, statements regarding:

- Expectations regarding 2017 financial guidance related to revenue, adjusted EBITDA and full year new bookings growth;
- Expectations regarding five year targets, including future increases in organic revenue growth, adjusted EBITDA margin, operating free cash flow and new bookings growth.



68

Forward-Looking Statements

All of the foregoing forward-looking statements are expressly qualified by the risk factors discussed in our filings with the Securities and Exchange Commission. Such factors include, but are not limited to, increased competition, the success of our Universal Payments strategy, demand for our products, restrictions and other financial covenants in our credit facility, consolidations and failures in the financial services industry, customer reluctance to switch to a new vendor, the accuracy of management's backlog estimates, the maturity of certain products, our strategy to migrate customers to our next generation products, ratable or deferred recognition of certain revenue associated with customer migrations and the maturity of certain of our products, failure to obtain renewals of customer contracts or to obtain such renewals on favorable terms, delay or cancellation of customer projects or inaccurate project completion estimates, volatility and disruption of the capital and credit markets and adverse changes in the global economy, our existing levels of debt, impairment of our goodwill or intangible assets, litigation, future acquisitions, strategic partnerships and investments, risks related to the expected benefits to be achieved in the transaction with PAY.ON, the complexity of our products and services and the risk that they may contain hidden defects or be subjected to security breaches or viruses, compliance of our products with applicable legislation, governmental regulations and industry standards, our ability to protect customer information from security breaches or attacks, our compliance with privacy regulations, the protection of our intellectual property in intellectual property litigation, exposure to credit or operating risks arising from certain payment funding methods, the cyclical nature of our revenue and earnings and the accuracy of forecasts due to the concentration of revenue-generating activity during the final weeks of each quarter, business interruptions or failure of our information technology and communication systems, our offshore software development activities, risks from operating internationally, including fluctuations in currency exchange rates, exposure to unknown tax liabilities, volatility in our stock price, our pending appeal of the \$43 million judgement, plus \$2.7 million of attorney fees and costs awarded against us in the BHMI litigation, and potential claims associated with our sale and transition of our CFS assets and liabilities. For a detailed discussion of these risk factors, parties that are relying on the forward-looking statements should review our filings with the Securities and Exchange Commission, including our most recently filed Annual Report on Form 10-K and our Quarterly Reports on Form 10-Q.

